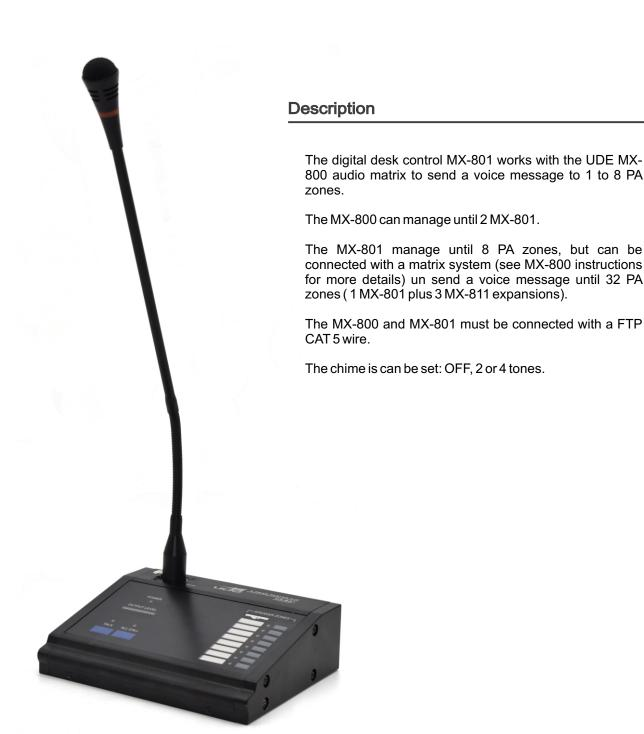

Digital paging desk with zone selection












- (1) Gooseneck microphone.
- 2 ON/OFF indicator: The LED is illuminated when MX-801 is switch on.
- (3) VU meter signal level indicator.
- 4 Talk LED indicator: Will switch on when the paging desk is ready to send the voice message to the MX-800.
- (5) Talk button: Press the button to send the voice message to the previous selected zones.
- 6 All call LED indicator: When all call is selected will switch on the LED and all the 8 zones.
- (7) All call button: Press to select all zones.
- Zone label: The label can be customize to show information zone.
- ② Zone LED indicator: The led will switch on when the zone is selected. Each zone has one blue indicator.
- (10) Zone selection keys: The keys allow select or deselect a specific zone.



- (11) Power switch.
- (12) 24Vdc input.
- (13) Bus port to connect with MX-800.

- (14) Microphone volume control.
- (15) Chime volume control.
- (16) Chime selector (2 tones, OFF, 4 tones).

Extension link: The MX-801 can be connected with more MX-811 to complete the paging desk in a matrix system with more than 8 zones.

